


PRODUCT SPECIFICATIONS 1x4 Flatlight[™] Luminaire Fixture

Replaces existing fluorescent 1x4 Luminaires

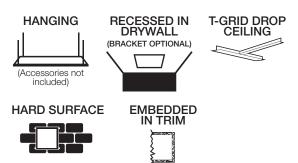


ADVANTAGES

- Internal driver allows for TruFlat[™] Mounting
- Edge-lit LED provides a thin energy efficient light source with excellent uniformity
- 90° bezel edge
- Lasts 60%* longer than standard troffer lighting
- Bright uniform light
- Low heat dissipation reduce HVAC costs
- Low energy consumption
- Replaces fluorescent fixture and tube
- Environmentally positive RoHS compliant
- Type IC Rated
- 5 year limited warranty

APPLICATIONS

Suitable for dry and damp locations



SPECIFICATIONS	
Model Number	FLT14C40MDUP44-A
Power	48W
AC Voltage, Frequency	110~300V, 50/60 Hz
Color Temp (nom.)	4000K
Operation Temp	- 20°C ~ 40°C
CRI	≥80
Lumen Output (min.)	4500 lm
Dimming	No
Lifetime Rating	50,000 Hrs

PACKAGING 10.2 lbs Weight (±0.5 lb) Mounting plate 2.0 lbs Size (L x W x H) (±0.1 in) 47.75 x 12.0 x 0.55 in **Box Dimensions** 51.75 x 15.5 x 2.6 in Gross Weight 14.6 lbs UPC 8 55158 00316 4

c(UL)us **INCLUDED IN BOX**


- Mounting plate
- Installation guide
- Installation bracket
- Toggle bolts (4)

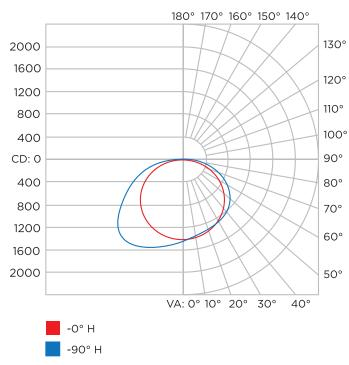
• Dry wall screws (4)

• Wire Nuts (3)

Grounding wire

Specifications subject to change without notice. U.S. Patent Pending. © 2015 Pixi Lighting. All rights reserved. MA-PS-0110-1207-A





Polar Candela Distribution